

GE Dash 9-44CW Diesel Locomotive



Dash 9-44CW, UP #9578	
Dash 9-44CW, UP #9599	
Dash 9-44CW, UP #9647	

without Sound ATHG-1193 ATHG-1194 ATHG-1195 with Sound UP FEATURES:

High mounted number boards

- Front ditch lightsSP body details
- K3 horn
- · Standard brass bell

After the 1996 acquisition of the Southern Pacific, UP inherited Dash 9-44CW locomotives from the SP. As it was time for major maintenance, they were eventually repainted into their new owner's colors.

ATHG-1213

ATHG-1214

ATHG-1215

ROAD NUMBER SPECIFIC FEATURES:

- #9578 Ex-SP 8114, Yellow sill, UP lettering w/o Flag, UP style plow, Sinclair antennas
- #9599 Ex-SP 8135, Red sill, Sinclair antennas, SP style plow
- #9647 Ex-SP 8173, Yellow sill, Sinclair antennas, small GPS dome, SP style plow

\$259.99 w/o SOUND | \$359.99 w/ [sunami2] SOUND

These items are subject to Horizon's MAP policy

Orders Due: 12.29.23 ETA: APRIL 2025



VISIT Your Local Retailer
 CLICK Athearm.com
 CALL 1.800.338.4639
 * Union Pacific Licensed Product



GE Dash 9-40CW Diesel Locomotive

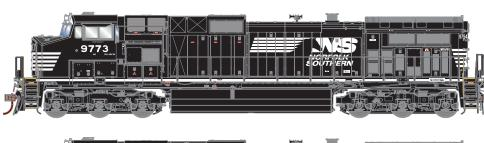
HO



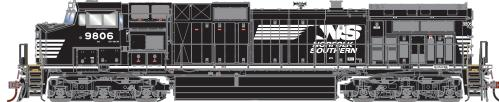








Norfolk Southern





Era: 2004+



Era: 2003+



Era: 2003+

Dash 9-40CW, NS #9754 Dash 9-40CW, NS #9773 Dash 9-40CW, NS #9806 without Sound ATHG-1196 ATHG-1197 ATHG-1198

with Sound NS FEATURES:

- · Front and rear ditch lights (Alternately flash in DCC mode)
- · High-mounted head light and number boards
- K5 horn
- Electronic brakes
- Graham White Electronic bell

Delivered new in 2003 from GE, NS took delivery of class 9745-9811 Dash 9-40CW locomotives. Some unique features include: electronic bell, high mounted headlight, and electronic parking brake. We are offering both versions of the front cab schemes to choose from!

ATHG-1216

ATHG-1217

ATHG-1218

ROAD NUMBER SPECIFIC FEATURES:

- #9754 "White face" scheme
- #9773 "Unibrow" scheme
- #9806 "Unibrow" scheme

\$259.99 w/o SOUND | \$359.99 w/ [sunami2] SOUND

These items are subject to Horizon's MAP policy







Burlington Northern Santa Fe - Heritage I

	Era: 1996 +
	Era: 1990+
	ra: 1994+

Dash 9-44CW, BNSF #960 Dash 9-44CW, BNSF #999 Dash 9-44CW, BNSF #1044

without Sound ATHG-1199 ATHG-1200 ATHG-1201

with Sound BNSF FEATURES:

- High-mounted number boards
- Front ditch lights
- · Standard brass bell
- K3 horn
- · ATSF "Gullwing" cab

Part of the first new BNSF locomotive order to be painted in the then new official corporate colors, these "Heritage" GE units became affectionately known by railfans as "Pumpkins" based upon the Great Northern colors used on some early diesels. Some are still running today in this scheme.

ATHG-1219

ATHG-1220

ATHG-1221

\$259.99 w/o SOUND | \$359.99 w/ [sunami2] SOUND

These items are subject to Horizon's MAP policy









 w

 Dash 9-44CW, BNSF #4433
 A⁻

 Dash 9-44CW, BNSF #4437
 A⁻

 Dash 9-44CW, BNSF #4484
 A⁻

 without Sound

 3
 ATHG-1202

 7
 ATHG-1203

 4
 ATHG-1204

with Sound BNSF FEATURES:

- High-mounted number boards
- Front ditch lights
- · Standard brass bell
- K3 horn
- · ATSF "Gullwing" cab

Part of BNSF's order in 1999, these were originally painted in the "Heritage 2" scheme from the factory. Over time with normal wear and tear, these unit's paint began to fade. As they got outshopped for major repairs, some were repainted into BNSF's current "Wedge" scheme. It was also common to see different variations of paint and parts used. Air conditioners and antennas were commonly changed out over time as seen on other equipment. We offer these variations based on collected research photos.

ATHG-1222

ATHG-1223

ATHG-1224

ROAD NUMBER SPECIFIC FEATURES:

- #4433 Standard large dome antenna
- #4437 Large dome antenna with dual "Skate" style antennas
- **#4484** Standard large dome antenna

\$259.99 w/o SOUND | \$359.99 w/ Isunami 2 SOUND

These items are subject to Horizon's MAP policy







GE Dash 9-44CW Diesel Locomotive



A
A
A

without Sound ATHG-1205 ATHG-1206 ATHG-1207

with Sound CN FEATURES:

- · Canadian 4-window cab with high-mounted number boards
- K3 horn
 Front ditch lights
- Front class lights
- Cab-mounted brass bell
 - mounted brass bell

Canadian National purchased 23 safety cab Dash 9 locomotives from GE in late 1994. Classed as "C44-9WL", these locomotives were seen all over the system and featured a 4-window Canadian style cab, front and rear anticlimbers, and single rear headlight.

ROAD NUMBER SPECIFIC FEATURES:

• #2506 Later appearance with right side yellow number board numbers and missing left side "American Continent" map art

ATHG-1225

ATHG-1226

ATHG-1227

- **#2510** As-delivered appearance
- #2522 As-delivered appearance

\$259.99 w/o SOUND | \$359.99 w/ **[sunami**2] SOUND

These items are subject to Horizon's MAP policy

Orders Due: 12.29.23 ETA: APRIL 2025





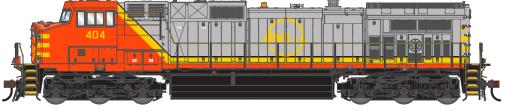
· Rear single style headlight



Era: 1998+

Quebec, North Shore & Labrador





Dash 9-44CW, QNSL #404 Dash 9-44CW, QNSL #407 Dash 9-44CW, QNSL #413 without Sound ATHG-1208 ATHG-1209 ATHG-1210

with Sound ATHG-1228 ATHG-1229 ATHG-1230

QNSL FEATURES:

· Front and rear marker lights (fully functional in DCC mode)

- · Low mounted number boards
- · Front ditch lights
- K3 horn
- · Standard brass bell

Purchased in 1998 to help replace their aging fleet of older EMDs, Quebec, North Shore and Labrador turned to GE for 11 new high horsepower Dash 9 C-44CW locomotives. Painted in a bright orange and yellow scheme, these units were used in heavy iron ore service along the north shore of Quebec, Canada.



Dash 9-44CW, ARZC #4400 Dash 9-44CW. ARZC #4403

ATHG-1211 ATHG-1212 **ARZC FEATURES:**

· Former BNSF units acquired in 2022

- · Details match BNSF 4300 class
- PTC antennas

ARZC acquired several former BNSF Dash 9s in 2022. The most powerful units on the roster, they were numbered in the 4400 series to reflect this. The units are shown without their company logos.

ATHG-1231

ATHG-1232

\$259.99 w/o SOUND | \$359.99 w/ Isunami 2 SOUND

These items are subject to Horizon's MAP policy

Your Local Retailer

Athearn.com

6 CALL 1.800.338.4639





GE Dash 9-40-CW and Dash 9-44cw Diesel Locomotive

All Road Names

- SOUND-EQUIPPED MODELS ALSO FEATURE
- Onboard DCC decoder with SoundTraxx Tsunami2 sound
- Dual cube speakers for optimal sound quality
- Sound units operate in both DC and DCC
- Full DCC functions available when operated in DCC mode
- Engine, horn, and bell sounds work in DC
- All functions NMRA compatible in DCC mode
- Precision slow speed control
- Program a multiple unit (MU) lashup with lead unit only horn, bell, and lights
- Many functions can be altered via Configuration Value (CV) changes
- CV chart included in the box

PROTOTYPE SPECIFIC INFORMATION

Built by GE from 1993 until 2004, the Dash 9-44CW and its variants were the definitive North American mainline freight locomotives of their time, with an impressive 3668 total units built. Constructed for US railroads from coast to coast, the units were also ordered by Canadian roads, and significant export orders went to Australia and Brazil.

The Athearn Genesis Dash 9-44CW is equally as impressive as its prototype, with a host of railroad specific details. From Canadian National's unique "tear drop" windows to the early body details on Southern Pacific and Santa Fe, these models take the Genesis line to new heights. Standard on all models are Athearn's superior paint colors, reliable Genesis drive and LED lighting for years of trouble-free operation.

- Dash 9-44CW SERIES LOCOMOTIVE FEATURES:
 - Illuminated ground lights above front trucks, front and rear walkway lights, and number boards
 - Etched, see-through walkway steps

GENESIS DIESEL LOCOMOTIVE FEATURES:

- Coupler cut levers
- Trainline hose
- Full cab interior
- Windshield wipers
- Wire grab irons
- DCC-ready features Quick Plug[™] plug-and-play technology with 21-pin NEM connector

MU hoses

Lift rings

· Walkway tread

Sander lines

· See-through cab windows

- Fine-scale Celcon handrails for scale appearance
- · Detailed fuel tank with fuel fillers, fuel gauges, & breather pipes
- Body-mounted McHenry® operating scale knuckle couplers
- Genesis driveline with 5-pole skew wound motor, precision machined flywheels, and multi-link drivetrain for trouble free operation
- · All-wheel drive with precision gears for smooth and quiet operation
- All-wheel electrical pickup provides reliable current flow
- Wheels with RP25 contours operate on all popular brands of track
- LED Lighting for trouble free operation
- Heavy die-cast frame for greater traction and more pulling power
- Scaled from prototype resources including drawings, field measurements, photographs, and more
- · Accurately-painted and -printed paint schemes
- Packaging securely holds the model for safe storage
- Minimum radius: 18" Recommended radius: 22"



Your Local Retailer

CK Athearn.com

6 CALL 1.800.338.4639

\$259.99 w/o SOUND | \$359.99 w/ [sunami2] SOUND

These items are subject to Horizon's MAP policy

